Illustrated Parts List Model Series 133200 to 133299

TYPE NUMBERS 0001 through 0021, 0024 through 0038, 0040, 0049, 0050, 0060 through 0129, 0131 through 0162, 0313 through 0360, 0514 through 0526, 1002 through 1015, 1024 through 1050, 1060, 1063, 1064, 1101 through 1163.

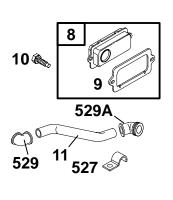
TO FIND THE CORRECT NUMBER OF THE PART YOU NEED: FOLLOW THE INSTRUCTIONS BELOW

- A. Refer to Engine Model, Type and Code Number that is stamped on the blower housing of engine. Engine type numbers such as 0123 01 are listed only as 0123 in most instances. The two digits (01 or 02, etc.) to the right of the space may be required for more accurate parts identification in some instances. Select the Illustrated Parts List covering the correct Model Series and Type Number.
- B. Refer to the Illustrations and compare the original part with Illustration. The number next to the illustration is the Reference Number. Assemblies include all parts shown in frames. All parts shown in assembly frames having individual reference numbers can be purchased separately.
- C. After the Reference Number has been identified, refer to the Numerical text, where Reference and Primary Part Number are listed. THE PRIMARY PART IS USED ON ALL TYPE NUMBERS EXCEPT THOSE TYPE NUMBERS UNDER "NOTE".
- D. If a "Note" appears below the Primary Part Number, it means that this part differs from the Primary Part for certain types. If your Type number is listed under "Note", order the part referred to at the "Note".
- E. If your Engine Type Number does not appear after any part number listed under "Note", use the Primary Part Number.
- F. For Engine Type Numbers not covered by this book, check other Parts Lists having the same engine model or contact your source of supply.



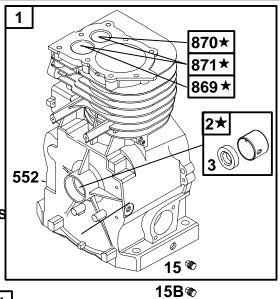
PRINTED IN U.S.A.

COPYRIGHT by BRIGGS & STRATTON CORPORATION All rights reserved. No part of this material may be reproduced or transmitted, in any form or by any means, electronic or mechanical, including photocopying, recording or by any information storage and retrieval system, without permission in writing from Briggs & Stratton Corporation.



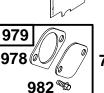
★ REQUIRES SPECIAL TOOLS TO INSTALL. SEE REPAIR INSTRUCTION MANUAL.

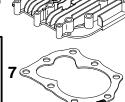
1019 LABEL KIT



13 T3A 635 🗬 307



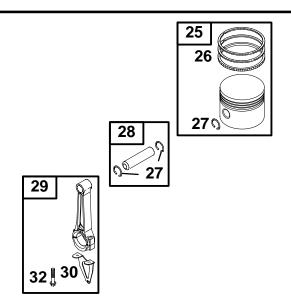




1058 OWNER'S MANUAL

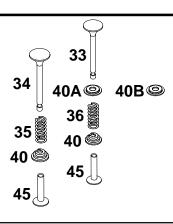
REF. NO.	PART NO.	DESCRIPTION	REF. NO.	PART NO.	DESCRIPTION	REF. NO.	PART NO.	DESCRIPTION
1 2		Cylinder Assembly Kit–Bushing/Seal	306 307	694514 691660		635 869		Boot–Spark Plug Seat–Valve
3	★299819	(Magneto Side) Seal-Oil (Magneto Side)	337	802592	(Cylinder Shield) Plug–Spark (Resistor Type)	870	691856	(Intake) Seat-Valve (Exhaust Valve)
5		Head-Cylinder Gasket-Cylinder Head				871	262001	Bushing-Valve Guide (Exhaust Valve)
8	495774	Breather Assembly	383		Wrench-Spark Plug			Note
10	±⊘27549 691666		527 529		Clamp-Tube Grommet			63709 Bushing–Valve Guide
11		(Breather Assembly) Tube–Breather	529A	692187	(90 Degree) Grommet	978 979	691382	Gasket–Oil Gard® Cover–Oil Gard®
13	691640	Screw (Cylinder Head)	552	690508	(120 Degree) Bushing-Governor	982	690351	(Oil Gard® Cover)
13A	691659	Screw (Cylinder Head)			Crank	1019 1058		Kit–Label Owner's Manual
14	691690	,						
15 15B		Plug-Oil Drain Plug-Oil Drain						
	00.000	(Magnetic)						

[★] Included in Engine Gasket Set–Ref. No. 358.
◆ Included in Carburetor Overhaul Kit–Ref. No. 121.



REF. NO.	PART NO.	DESCRIPTION	REF. NO.	PART NO.	DESCRIPTION	REF. NO.	PART NO.	DESCRIPTION
25 25	NO.	Piston Assembly (Standard) Note 393820 Piston Assembly (.010" Oversize) 393821 Piston Assembly (.020" Oversize) 393822 Piston Assembly (.030" Oversize)	26 27	NO. 399067	Ring Set (Standard) Note 399014 Ring Set (.010" Oversize) 399015 Ring Set (.020" Oversize) 399016 Ring Set (.030" Oversize) Lock-Piston Pin	28 29 30 32	NO. 298909 299430	Pin–Piston (Standard) — Note —— 298908 Pin–Piston (.005" Oversize) Rod–Connecting (Standard) — Note —— 390459 Rod– Connecting (.020" Undersize) Dipper–Connecting Rod

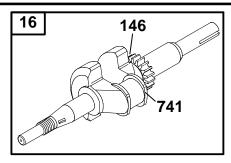
[★] Included in Engine Gasket Set–Ref. No. 358.
◆ Included in Carburetor Overhaul Kit–Ref. No. 121.



REF. NO.	PART NO.	DESCRIPTION	REF. NO.	PART NO.	DESCRIPTION	REF. NO.	PART NO.	DESCRIPTION
34 35 36	261044 690520	Valve-Exhaust Note 211119 Valve-Exhaust Used on Type No(s). 0010, 0011, 0014, 0019, 0027, 0040, 0061, 0062, 0063, 0064, 0115, 0116, 0123, 0125, 0135, 0150, 0156, 0157, 1010, 1014, 1040, 1063, 1064, 1156. Valve-Intake Spring-Valve (Intake) Spring-Valve (Exhaust)	40 40A		Retainer–Valve (Intake) Retainer–Valve (Exhaust Rotocoil)	45	690509	Tappet–Valve Used on Type No(s). 0010, 0011, 0014, 0019, 0027, 0040, 0061, 0062, 0063, 0064, 0115, 0116, 0123, 0125, 0135, 0150, 0156, 0157, 1010, 1014, 1040, 1063, 1064, 1156.
			40B	691760	Retainer–Valve (Exhaust)			

<sup>Included in Engine Gasket Set–Ref. No. 358.
Included in Carburetor Overhaul Kit–Ref. No. 121.</sup>

Ø Included in Valve Gasket Set-Ref. No. 1095.



357

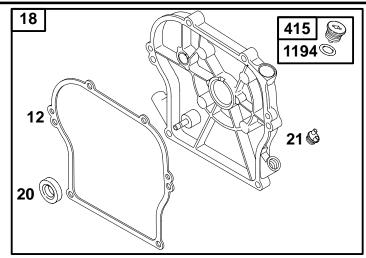


REF. NO.	PART NO.	DESCRIPTION	REF. NO.	PART NO.	DESCRIPTION	REF. NO.	PART NO.	DESCRIPTION
16	495645	Crankshaft Note 397095 Crankshaft Used on Type No(s). 0001, 0009, 0024, 0027, 0049, 0063, 0102, 0112, 0324, 0349, 1012, 1024, 1049, 1063, 1130. 397103 Crankshaft Used on Type No(s). 0119, 0124, 0524. 492088 Crankshaft Used on Type No(s). 0019, 0103, 0113, 0154, 0156, 0159, 1156. 494035 Crankshaft Used on Type No(s). 0116, 0131, 1131. 495642 Crankshaft Used on Type No(s). 0008, 0125.			495643 Crankshaft Used on Type No(s). 0007, 0014, 0038, 0061, 0115, 0138, 0148, 0338, 1014, 1038. 495644 Crankshaft Used on Type No(s). 0011, 0035, 0062, 0091, 0117, 0123, 0146, 0335, 1035. 495649 Crankshaft Used on Type No(s). 0060, 0120, 0121, 0122, 0127, 0137, 0142, 0360, 0522, 0525, 0526, 1060. 499764 Crankshaft Used on Type No(s). 0140. 692142 Crankshaft Used on Type No(s). 0522, 0525, 1125.	17 24 146 357 741	222698 690979 692191	Bearing—Ball (PTO Side) Key—Flywheel Key—Timing (Used with Timing Gear 691847) ————————————————————————————————————

[★] Included in Engine Gasket Set–Ref. No. 358.
◆ Included in Carburetor Overhaul Kit–Ref. No. 121.

★ REQUIRES SPECIAL TOOLS TO INSTALL. SEE REPAIR **INSTRUCTION MANUAL.**





REF. NO.		DESCRIPTION	REF. NO.	PART NO.	DESCRIPTION	REF. NO.	PART NO.	DESCRIPTION
12	*692213	Gasket–Crankcase (.015", Standard) Note *270125 Gasket– Crankcase (.005") *270126 Gasket– Crankcase (.009).	18	694319	Cover—Crankcase (Used After Code Date 99031400). Note 694319 Cover— Crankcase (Used Before Code Date 99031500). 694377 Cover— Crankcase (Used Before Code Date 99031500). Used on Type No(s). 0001, 0009, 0024, 0027, 0049, 0060, 0063, 0102, 0112, 0113, 0116, 0119, 0120, 0121, 0122, 0127, 0131, 0137, 0140, 0142, 0154, 0159, 0324, 0349, 0360, 0522, 0525, 0526, 1012, 1024, 1049, 1060, 1063, 1125, 1130, 1131. 694375 Cover— Crankcase Used on Type No(s). 0019, 0103. 694350 Cover— Crankcase Used on Type No(s). 0124, 0156, 0524, 1156.	21 22 415 1194	*495307 281658 691662 691363	(PTO Side)

Ø Included in Valve Gasket Set-Ref. No. 1095.

22

<sup>Included in Engine Gasket Set–Ref. No. 358.
Included in Carburetor Overhaul Kit–Ref. No. 121.</sup>



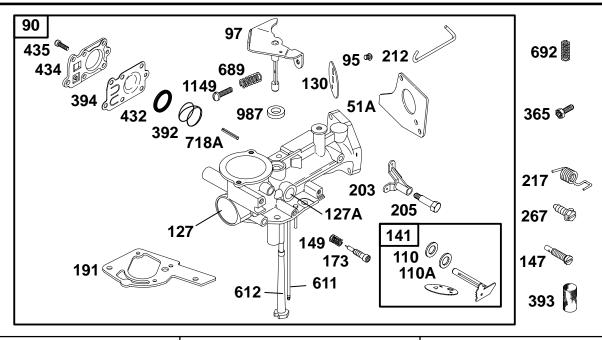




REF. P NO. I	PART NO.	DESCRIPTION	REF. NO.	PART NO.	DESCRIPTION	REF. NO.	PART NO.	DESCRIPTION
	1164	Camshaft (Used After Code Date 96112400). Note 691164 Camshaft (Used Before Code Date 96112500). 691166 Camshaft Used on Type No(s). 0019, 0103.	219		Gear–Governor	220		Washer

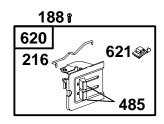
[★] Included in Engine Gasket Set–Ref. No. 358.
◆ Included in Carburetor Overhaul Kit–Ref. No. 121.

Ø Included in Valve Gasket Set-Ref. No. 1095.

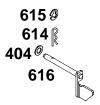


REF. NO.	PART NO.	DESCRIPTION	REF. NO.	PART NO.	DESCRIPTION	REF. NO.	PART NO.	DESCRIPTION
51A 90		Gasket-Intake Carburetor	149 173		Spring–Needle Valve Valve–Idle Mixture	432 434		Cap-Spring Cover-Diaphragm
95	691437		191		Gasket-Fuel Tank	435	691619	
		(Throttle Valve)	203	691906	Crank-Bell			(Diaphragm Cover)
97		Shaft-Throttle			(Standard Nylon)	611		Pipe-Fuel
110	691869	Washer	205	691776		612	391813	Tube-Pick Up
		(Choke Shaft, Felt)			(Bell Crank)			(Uses Clip Spring)
110A	690401	Washer	212		Link-Throttle	689	691783	Spring–Friction
		(Choke Shaft, Brass)	217		Spring–Choke Return			(Idle Screw)
127		Plug-Welch	267	691082		692	690572	Spring-Detent
127A		Plug-Welch			(Casing Clamp)			Used on Type No(s).
130		Valve–Throttle	365	690953				0313, 0324, 0335,
141	497230	Kit-Choke Shaft			(Carburetor)			0336, 0338, 0349,
		(Used After Code Date	392	691823	Spring-Pump			0350, 0360, 0514,
		94083100).			Diaphragm			0522, 0524, 0525,
		Note	393		Screen–Carburetor			0526, 1010, 1013,
		491177 Kit–Choke	394	●272538	Diaphragm–Carburetor			1014, 1015, 1024,
		Shaft			(Pump)			1035, 1036, 1038,
		(Used Before Code						1040, 1049, 1050,
447	C040E0	Date 94090100)						1060, 1063, 1064,
147	691250	Jet-Pilot						1131, 1151, 1156,
		(Standard)				7404	600206	1163.
		Used on Type No(s).				718A	690296	Pin–Locating
		0324, 0335, 0336,				007	605272	(Pump Cover) Seal–Throttle Shaft
		0338, 0349, 0350,				987		
		0360, 0514.				1149	691624	
		Note						(Throttle Shaft)
		692725 Jet-Pilot						
		(High Altitude)						

[★] Included in Engine Gasket Set–Ref. No. 358.
◆ Included in Carburetor Overhaul Kit–Ref. No. 121.

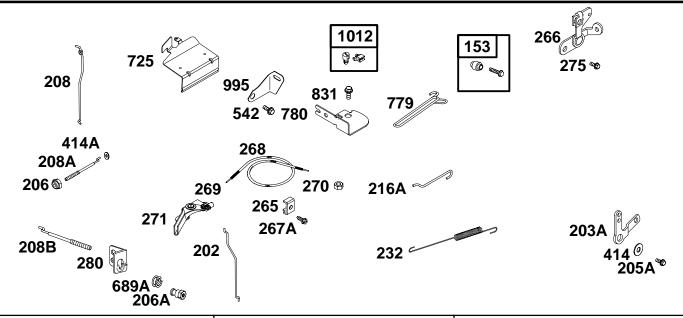






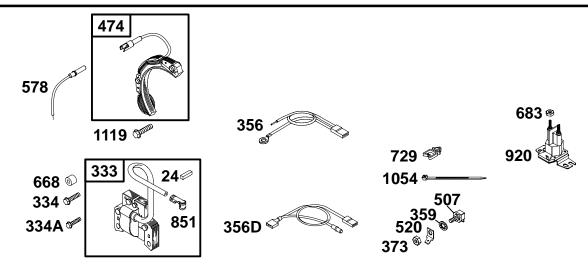
REF. NO.	PART NO.	DESCRIPTION	REF. NO.	PART NO.	DESCRIPTION	REF. NO.	PART NO.	DESCRIPTION
188	692200	Screw (Control Bracket)	485 505	692295 691251	Knob–Control Nut	615	93307	Retainer–Governor Shaft
216	691824	Link-Choke (Manual)			(Governor Control Rod)	616 620		Crank_Governor Bracket–Control
227		Lever–Governor Control	562	691119	(Governor Control	621	692310	(Panel) Switch–Stop
404	691691	Washer (Governor Crank)	614	691620	Lever Pin–Cotter			

[★] Included in Engine Gasket Set–Ref. No. 358.
◆ Included in Carburetor Overhaul Kit–Ref. No. 121.



REF. NO.	PART NO.	DESCRIPTION	REF. NO.	PART NO.	DESCRIPTION	REF. NO.	PART NO.	DESCRIPTION
153	490589	Kit-Collar/Screw	266	691414	Control-Throttle	275	691683	
202	691814	Link-Mechanical			(Remote Govenor/Ilde)			(Control Throttle)
		Governor			(Cut to Required	280		Bracket-Rod
203A		Crank-Bell			Length)	410		Link-Control
205A	690320		267A	690804		414	691721	Washer
		(Bell Crank)			(Casing Clamp)			(Bell Crank)
206	690325		268		Casing–Control Wire	414A	691721	Washer
		(Governor Adjusting)	269		Wire-Control			(Governor Idle Control
206A	691771		270	691027				Rod)
		(Governor Adjusting)			(Control Wire Casing)	542	691683	
208		Rod-Governor Control	271	691028	Lever-Control	_		(Link Bracket)
208A		Rod-Governor Control				689A		Spring–Friction
208B		Rod-Governor Control				725	690440	Shield-Heat
216A		Link-Choke						(Fuel Tank)
232	691819	Spring–Governor Link				779		Link-Bell Crank
		(1 Wire, Ring and Male				780		Anchor–Spring
		Blade Terminals)				831	691099	
265	691024	Clamp-Casing					004750	(Spring Anchor)
						995		Bracket-Link
						1012	490507	Retainer-Link

[★] Included in Engine Gasket Set–Ref. No. 358.
◆ Included in Carburetor Overhaul Kit–Ref. No. 121.



REF. NO.	PART NO.	DESCRIPTION	REF. NO.	PART NO.	DESCRIPTION	REF. NO.	PART NO.	DESCRIPTION
24 333 334		Key–Flywheel Armature–Magneto Screw (Magneto Armature) (Used on Models with Electric Start)	359 373 474 507	691612 494254	Washer (Ground Terminal) Nut (Ground Terminal) Alternator Insulator	578 668 683		
334A 356	691621 398808	Screw Wire–Stop (2 Wire, 1 Ring Terminal, 1 Bare Wire and Insulated Blade	520		Terminal–Ground	729 851 920	493880	(Starter Solenoid) Clip-Wire (Nylon) Terminal-Spark Plug Solenoid-Starter
356D	690650	Terminal) Wire–Stop (1 Wire, Ring and Male Blade Terminals) (Magneto Armature)				1054 1119	280275 691183	(Alternator) Tie-Cable Screw (Alternator)

<sup>Included in Engine Gasket Set–Ref. No. 358.
Included in Carburetor Overhaul Kit–Ref. No. 121.</sup>





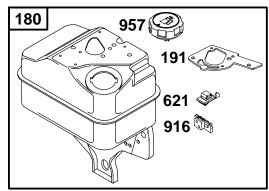
REF. NO.	PART NO.	DESCRIPTION	REF. NO.	PART NO.	DESCRIPTION	REF. NO.	PART NO.	DESCRIPTION
209	690376	Spring-Governor (Red) Note 691816 Spring- Governor (Black) Used on Type No(s). 0127, 0156 1012, 1035, 1040, 1050. 690549 Spring- Governor (Blue) Used on Type No(s). 0001, 0020 0021, 0135, 0150, 0154, 0157, 0313, 0324 0335, 0336, 0349, 0350, 0360, 0514, 0522, 0524, 0525, 0526, 1002, 1010, 1013, 1015, 1024, 1036, 1049, 1060, 1063, 1064, 1101, 1118, 1125, 1126, 1130, 1143, 1151, 1162 691817 Spring- Governor (Green) Used on Type No(s). 0038, 0116, 0131, 0338, 1038, 1131, 1156. 690550 Spring- Governor (Yellow) Used on Type No(s). 0007, 0014, 0061, 0115, 0138, 0148, 1014. 691845 Spring- Gpvernor (Silver) Used on Type No(s).	211	691850	Spring–Governed Idle			

[★] Included in Engine Gasket Set–Ref. No. 358.
◆ Included in Carburetor Overhaul Kit–Ref. No. 121.

Ø Included in Valve Gasket Set-Ref. No. 1095.

190 🕈 190A

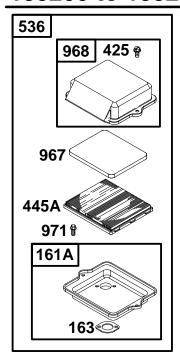
190B 🎔



REF. NO.	PART NO.	DESCRIPTION	REF. NO.	PART NO.	DESCRIPTION	REF. NO.	PART NO.	DESCRIPTION
180	694315	Tank-Fuel (Metal, 3 Quart)	191 621		Gasket–Fuel Tank Switch–Stop	916	691900	Rack-Governor Gear (Black)
190	692200							
190A	691687	(Fuel Tank)						Governor Gear Used on Type No(s).
190B	691685					957	494559	0020, 0021, 0114. Cap–Fuel Tank (Plastic)

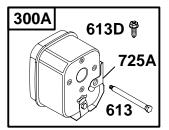
[★] Included in Engine Gasket Set–Ref. No. 358.
◆ Included in Carburetor Overhaul Kit–Ref. No. 121.

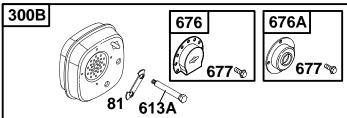
 $[\]varnothing$ Included in Valve Gasket Set–Ref. No. 1095.

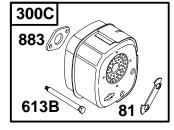


<sup>Included in Engine Gasket Set–Ref. No. 358.
Included in Carburetor Overhaul Kit–Ref. No. 121.</sup>

Ø Included in Valve Gasket Set-Ref. No. 1095.









981�

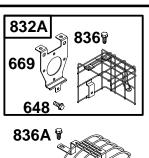
REF. NO.	PART NO.	DESCRIPTION	REF. NO.	PART NO.	DESCRIPTION	REF. NO.	PART NO.	DESCRIPTION
81 300A	691729 691969	Lock-Muffler Screw	613	691351	Screw (Muffler)	676	393757	Deflector–Muffler (Side Out)
300B	494585	(Super Lo Tone)	613A	691413		676A	395700	Deflector–Muffler (Direct Out)
300C	390918	(Standard) Muffler	613B	691632		677	690661	` '
		(Lo Tone) Note ———	613C	691665	(Muffler)	725A 883		Shield-Heat Gasket-Exhaust
		692304 Muffler (Lo Tone) Used on Type No(s). 0111, 0112, 0151, 1151.	613D	690810	Screw (Muffler)	981		Brace-Muffler
300D	496892							

[★] Included in Engine Gasket Set–Ref. No. 358.
◆ Included in Carburetor Overhaul Kit–Ref. No. 121.

Ø Included in Valve Gasket Set-Ref. No. 1095.





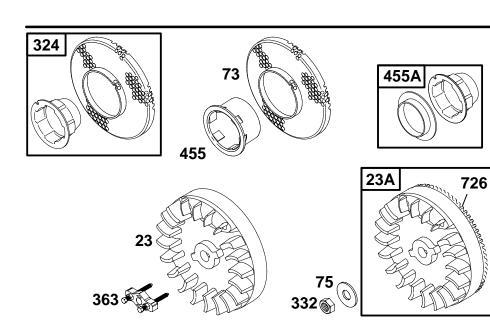




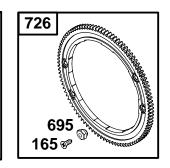
REF. NO.	PART NO.	DESCRIPTION	REF. NO.	PART NO.	DESCRIPTION	REF. NO.	PART NO.	DESCRIPTION
346 648	690661 691660	(Spark Arrestor)	677 832A	690661 490534	Screw (Muffler Deflector) Guard–Muffler (Super Lo Tone)	836 836A	690664 692198	(Muffler Guard)) Screw
669 676B 676C	393758	Bracket) Bracket–Muffler Deflector–Muffler Deflector–MUffler	832B	690625	Guard–Muffler (Lo Tone)	836B 994A	690367 399541	(Muffler Guard) Screw (Muffler Guard) Arrestor–Spark
		(Side Out, Shallow)						

[★] Included in Engine Gasket Set–Ref. No. 358.
◆ Included in Carburetor Overhaul Kit–Ref. No. 121.

Ø Included in Valve Gasket Set-Ref. No. 1095.



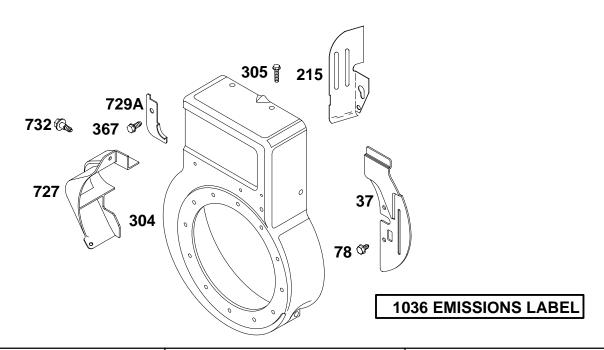




REF. NO.	PART NO.	DESCRIPTION	REF. NO.	PART NO.	DESCRIPTION	REF. NO.	PART NO.	DESCRIPTION
23		Flywheel (Rewind Start)	75 465		Washer (Flywheel)	455		Cup-Flywheel (For Replacement
23A	690820	Flywheel (Flectric Start)	165	693148	(Ring Gear)			Flywheel Cup, See Ref
73		•	324	695161				•
73A		(Electric Start) Screen–Rotating (For Replacement Rotating Screen, See Ref 324 for Service) (Used After Code Date 95020200). ——Note—— 224883 Screen— Rotating (Use Straight side Cup Without Ring) (Used Before Code Date 95020300). Screen–Rotating (For Replacement Rotating Screen, See Ref 324 for Service) (Used After Code Date 95010800). ——Note—— 224974 Screen Rotating (Used Before Code Date 95010900).	324 332 363	690662	Screen/Cup Assembly	455A 695 726	693149 495765	324 for Service) (Used After Code Date 95020200). Note ————————————————————————————————————

<sup>Included in Engine Gasket Set–Ref. No. 358.
Included in Carburetor Overhaul Kit–Ref. No. 121.</sup>

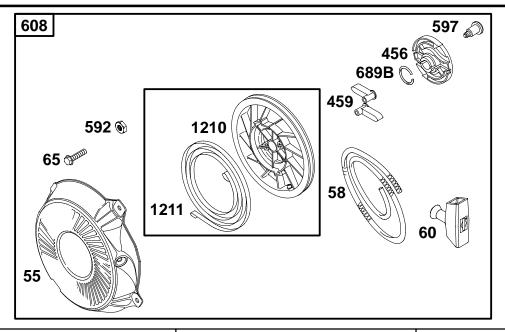
 $[\]varnothing$ Included in Valve Gasket Set–Ref. No. 1095.



REF. NO.	PART NO.	DESCRIPTION	REF. NO.	PART NO.	DESCRIPTION	REF. NO.	PART NO.	DESCRIPTION
37 78	691732 691660		305	692198 691660	(Blower Housing)	1036	695100	Label–Emissions (Used After Code Date 9909300).
215	691745	(Flywheel Guard) Guide–Air (Rewind Start)	367 727		(Wire Clip) Cover–Starter Drive			9909300). ——— Note ——— 694517 Label—
		Note 690472 Guide-Air	729A 732	690471 691097	Clip-Wire (Steel)			Emissions (Used After Code Date 98123100 and Before
304	495759	(Electric Start) Housing–Blower (Black) (Rewind Start) ————————————————————————————————————	132	69109/	(Starter Drive Cover)			Code Date 99010100). 499345 Label— Emissions (Used After Code Date 97052500 and Before Code Date 99010100). 499344 Label— Emissions (Used Before Code Date 97052600).

[★] Included in Engine Gasket Set–Ref. No. 358.
◆ Included in Carburetor Overhaul Kit–Ref. No. 121.

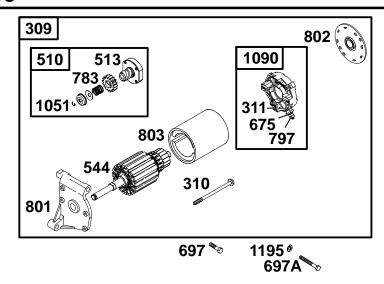
 $[\]varnothing$ Included in Valve Gasket Set–Ref. No. 1095.



REF. NO.	PART NO.	DESCRIPTION	REF. NO.	PART NO.	DESCRIPTION	REF. NO.	PART NO.	DESCRIPTION
55 58		Housing–Rewind Starter Rope–Starter (Cut To Required	456 459 592	281505 691251	(Rewind Starter)	689B 1210		Spring–Friction (Ratchet Pawl) Pulley/Spring Assembly
60 65	691915 690837	Length) Grip–Starter Rope	597 608	691696 497830		1211	498144	(Pulley) Pulley/Spring Assembly (Spring)

<sup>Included in Engine Gasket Set–Ref. No. 358.
Included in Carburetor Overhaul Kit–Ref. No. 121.</sup>

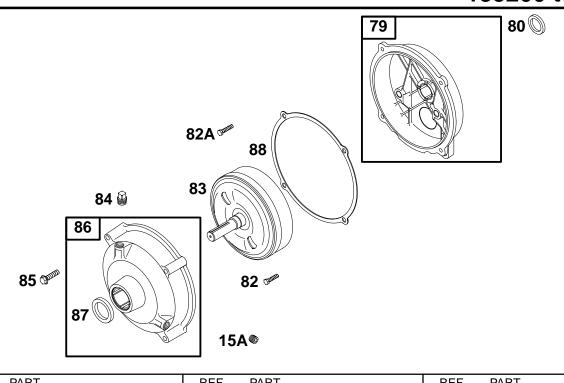
Ø Included in Valve Gasket Set-Ref. No. 1095.



REF. NO.	PART NO.	DESCRIPTION	REF. NO.	PART NO.	DESCRIPTION	REF. NO.	PART NO.	DESCRIPTION
309 310	690658 690323	Motor–Starter Bolt (Starter Motor)	697 697A	690298 693972	(Drive Cap)	801 802 803	691286	Cap-Drive Cap-End Housing-Starter
311		Brush Set			(Drive Cap)	1051	691265	Retainer Ring
510		Drive-Starter	783		Gear-Pinion	1090		Retainer Brush
513 544		Clutch–Drive Armature–Starter	797	691029	(Brush Retainer)	1195	691075	Washer (Drive Cap)
675		Washer (Brush Retainer)			(Brash retainer)			(Blive dup)

[★] Included in Engine Gasket Set–Ref. No. 358.
◆ Included in Carburetor Overhaul Kit–Ref. No. 121.

 $[\]varnothing$ Included in Valve Gasket Set–Ref. No. 1095.

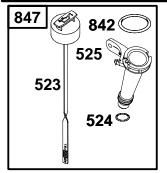


REF. NO.	PART NO.	DESCRIPTION	REF. NO.	PART NO.	DESCRIPTION	REF. NO.	PART NO.	DESCRIPTION
15A 20A		Plug-Oil Drain (Gear Reduction) Seal-Oil (PTO Side) (Gear Reduction) Used on Type No(s). 0116, 0131, 0159, 1131.	82 82A 83 84 85		(Reduction Gear Case) Screw (Reduction Gear Case) Shaft-Auxiliary Drive Plug-Breather	86 87 88	691582	Gear Cover Assembly Seal–Gear Reduction Gasket–Gear Reduction Cover
79 80		Case–Gear Reduction Gasket–Gear Case			Reduction)			

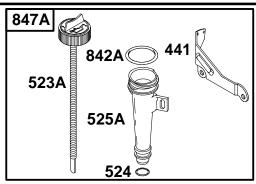
 \varnothing Included in Valve Gasket Set–Ref. No. 1095.

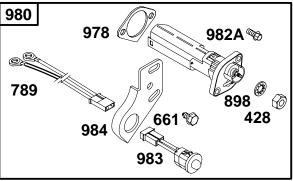
[★] Included in Engine Gasket Set–Ref. No. 358.
◆ Included in Carburetor Overhaul Kit–Ref. No. 121.

133200 to 133299



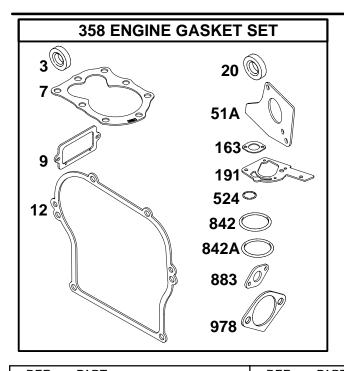






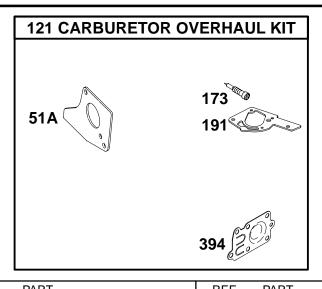
REF. NO.	PART NO.	DESCRIPTION	REF. NO.	PART NO.	DESCRIPTION	REF. NO.	PART NO.	DESCRIPTION
287	691693	(Dipstick Tube)	789 842	398661 *691031	Ŭ	898	691077	Washer (Oil Gard® Kit)
428 441 523 523A	495264	(Oil Gard® Kit) Bracket–Oil Fill Dipstick Dipstick (Spring)	842A	⋆691870	(Used After Code Date 99031400). O-Ring Seal (Used Before Code Date 99031500 and After Code Date 9031400).	978 980 982A 983 984	398182 690350 398660	(Oil Gard® Kit) Light–Indicator Bracket–Oil Gard®
524 525		(Used Before Code Date 99031500). Seal–Dipstick Tube Tube–Dipstick For Flat Wire Dipstick) (Used After Code Date	847 847A	694381 691379	Dipstick/Tube Assembly (Without Bracket) (Used After Code Date 99031400). Dipstick/Tube			Light (Oil Gard® Kit)
525A	694531	99031400). Tube–Dipstick (For SpringDipstick) (Used Before Code Date 99031500).			Assembly (With Bracket) (Used Before Code Date 99031500).			
661	690661	•						

[★] Included in Engine Gasket Set–Ref. No. 358.
◆ Included in Carburetor Overhaul Kit–Ref. No. 121.



REF. NO.	PART NO.	DESCRIPTION	REF. NO.	PART NO.	DESCRIPTION	REF. NO.	PART NO.	DESCRIPTION
7 9	★ Ø27549	Seal–Oil (Magneto Side) Gasket–Cylinder Head Gasket–Breather Gasket–Crankcase (.015", Standard) ————————————————————————————————————	51A 163 191 358 524 842	★Ø271935 ★●692241 495603 ★691876 ★691031	Seal-Oil (PTO Side) Gasket-Intake Gasket-Air Cleaner Gasket-Fuel Tank Gasket Set-Engine Seal-Dipstick Tube O-Ring Seal (Used After Code Date 99031400) O-Ring Seal (Used Before Code Date 99031500 and After Code Date 9031400).	883 978		Gasket–Exhaust Gasket–Oil Gard®

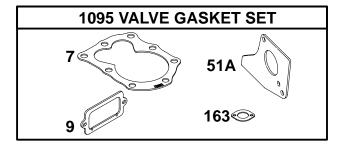
[★] Included in Engine Gasket Set–Ref. No. 358.
◆ Included in Carburetor Overhaul Kit–Ref. No. 121.



REF. NO.	PART NO.	DESCRIPTION	REF. NO.	PART NO.	DESCRIPTION	REF. NO.	PART NO.	DESCRIPTION
	Ø 273113	DESCRIPTION Gasket–Intake Kit–Carburetor Overhaul	173	•691777	DESCRIPTION Valve-Idle Mixture Gasket-Fuel Tank (Pump)			DESCRIPTION Diaphragm-Carburetor (Pump)

[★] Included in Engine Gasket Set–Ref. No. 358.
◆ Included in Carburetor Overhaul Kit–Ref. No. 121.

Ø Included in Valve Gasket Set-Ref. No. 1095.



REF. PART NO. NO.	DESCRIPTION	REF. NO.	PART NO.	DESCRIPTION	REF. NO.	PART NO.	DESCRIPTION
NO. NO. 7 ★Ø272157	DESCRIPTION Gasket-Cylinder Head Gasket-Breather	NO. 51A ★	NO. ●Ø 231113	DESCRIPTION Gasket–Intake Gasket–Air Cleaner	REF. NO. 1095	NO.	DESCRIPTION Gasket Set-Valve

[★] Included in Engine Gasket Set–Ref. No. 358.
◆ Included in Carburetor Overhaul Kit–Ref. No. 121.

Ø Included in Valve Gasket Set-Ref. No. 1095.